




# CONTINUOUS QUALITY POWER


The Westerbeke family of "Houseboat Generators" is powered by dependable four-cylinder engines for smooth and quiet operation. Their proven reliability with houseboat rental fleets has made Westerbeke gensets the "standard of the industry." These modern overhead cam engines operate at a slow 1800 RPM for long life and low maintenance. The unique Westerbeke Gasdenser™ insures an uninterrupted flow of gasoline to the engine in the high ambient temperatures typically found in generator compartments and engine rooms.

All 1800 RPM Westerbeke gensets come with a 5-year limited warranty. As an added convenience, Westerbeke also offers Spare Parts Kits for routine maintenance or for a complete overhaul, available for each model generator we manufacture. Just ask your local distributor or dealer about these and many other available options. The Houseboat Series from Westerbeke: Continuous – Quality – Power.



10.0 BEG, 60Hz • 8.0 BEG, 50Hz

## Houseboat Series



12.5 BEG, 60Hz • 10.0 BEG, 50Hz

### **Standard Equipment**

- Electronic Voltage Regulation
- Fresh Water Cooling
- Belt Guard
- Oil Drain Hose
- Drip Tray
- Electric 12-Volt Lift Pump
- 50-Amp Battery Charging Alternator
- High Water Temp., Low Oil Pressure,
   Overspeed and High Exhaust Temp.
   Safety Shutdowns
- The Westerbeke-designed Gasdenser<sup>™</sup> Anti-Vapor Lock Device
- 50Hz or 60Hz, Field Convertible
- Power Take-off Interface
- A.C. Circuit Breaker Installed
- Operators' Manual and Parts List
- Hourmeter
- One-Side Servicing
- Meets U.S.C.G. Regulation 33CFR-183



#### **GASOLINE GENERATORS Houseboat Series**

#### **Generator Design**

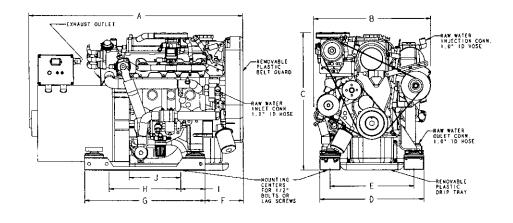
**DESIGN:** Brushless, four pole, revolving field, power take-off **VOLTAGE REGULATION:** Standard +/- 2% no load to full load **FREQUENCY REGULATION:** 3Hz (5%) no load to full load **INSULATION:** Class "H" as defined by NEMA MG1-1.66

**TEMPERATURE RISE:** Within NEMA MG1-22.40 operating at full load **COOLING:** Cast centrifugal blower, direct connected

**ELECTROMAGNETIC INTERFERENCE LEVEL:** Exceeds requirements for most marine radio-telephones and standard TVs

Model	ELECTRICAL CHARACTERISTICS						RATINGS		
(60Hz & 50Hz)	Volts	Amps	Hertz	Phase	Wire	P.F.	KW	RPM	
8.0 BEG	120/240	66/33	60	1	4	1.0	8.0	1800	
10.0 BEG	120/240	83/41	60	1	4	1.0	10.0	1800	
12.5 BEG	120/240	104/52	60	1	4	1.0	12.5	1800	
15.0 BEG	120/240	125/62	60	1	4	1.0	15.0	1800	
6.4 BEG	230	27	50	1	4	1.0	6.4	1500	
8.0 BEG	230	34	50	1	4	1.0	8.0	1500	
10.0 BEG	230	43	50	1	4	1.0	10.0	1500	
12.0 BEG	230	52	50	1	4	1.0	12.0	1500	

SPECIFICATIONS	MODEL (60HZ)					
(60Hz & 50Hz)	8.0 BEG	10.0 BEG	12.5 BEG	15.0 BEG		
Number of Cylinders	4	4	4	4		
Туре	4 Cycle	4 Cycle	4 Cycle	4 Cycle		
Displacement - Cubic Inches	89.6	89.6	89.6	89.6		
Cylinder Bore & Stroke – Inches	2.97 x 3.23	2.97 x 3.23	2.97 x 3.23	2.97 x 3.23		
Horsepower at 1800/1500 RPM	24/19	24/19	24/19	24/19		
Exhaust Elbow Connection – Inches	2.0	2.0	2.0	2.0		
Raw Water Connection – Inches	1.0	1.0	1.0	1.0		
Cooling System Capacity – Quarts	5.5	5.5	5.5	5.5		
Lube Oil Capacity – Quarts	3.5	3.5	3.5	3.5		
Charging Alternator – Amps	50	50	50	50		
Cold Cranking Amps – Amps	150	150	150	150		
Electrical System – Neg. Gnd. – Volts	12	12	12	12		
Approx. Full Load Fuel Consumption – GPH (1800 RPM)	1.10	1.25	1.45	1.70		
Approx. Full Load Fuel Consumption – LPH (1500 RPM)	3.4	3.8	4.4	5.1		



#### **Optional Equipment**

- Remote Stop-Start Panel
- Remote Engine Instrument Panel
- Ship-Shore Transfer Switch
- Hydro-Hush Muffler
- Anti-siphon Valve
- Technical Manual
- "A" & "B" On-board Spare Parts Kit

Note: 2" I.D. exhaust outlet.

Model	Dry	DIMENSIONS - INCHES									
(60Hz)	Weight	Α	В	С	D	E	F	G	Н	ı	J
8.0 BEG	440 lbs.	32.6	20.8	23.5	17.9	14.41	6.5	20.6	12.25	4.2	NA
10.0 BEG	466 lbs.	33.8	20.8	23.5	17.9	14.41	6.5	20.6	12.25	4.2	NA
12.5 BEG	497 lbs.	34.8	20.8	23.5	17.9	14.41	6.5	20.6	12.25	4.2	NA
15.0 BEG	525 lbs.	36.1	20.8	23.5	17.9	14.41	6.5	20.6	12.25	4.2	NA